

# PUNJAB DEBT BULLETIN 31<sup>st</sup> MARCH 2023

**Debt Management Unit** Finance Department Government of Punjab

Tab	ole of Contents	.2
1.	Introduction	.2
2.	Public Debt	.2
3.	Debt Bulletin	.2
4.	Principles of Debt Management	.3
5.	Public Debt Portfolio	.3
6.	Debt Composition	.5
7.	Sectoral Composition	.6
8.	Currency Composition	.6
9.	Debt Risk Indicators	.7
10.	Maturity Profile	.8
11.	Debt Servicing	.8
12.	Highlights of Borrowing Operations	.9
13.	Government Guarantees	.9
14.	Commodity Debt	.9
15.	Debt Limits1	12

# Lists of Tables & Figures

Table 1.	Punjab's Debt Summary
Table 2.	Reasons for Increase in Total Public Debt
Table 3.	Creditor-wise Composition as % of Total Debt
Table 4.	Sector-wise Composition as % of Total Debt
Table 5.	Currency-wise Composition as % of Total Debt
Table 6.	Key Debt Risk Indicators
Table 7.	Maturity Profile as % of Total Debt
Table 8.	Debt Servicing (Principal + Interest)
Table 9.	Commodity Debt
Table 10.	Debt Limits
Figure 1.	Increase in Debt
Figure 2.	Creditor-wise Composition (% of Total Debt)
Figure 3.	Sectoral Composition (% of Total Debt)
Figure 4.	Redemption Profile of Debt Servicing

# 1 Introduction

- 1.1 Government borrowing remains vital part of financing mechanism for developing countries and by extension sub-national units. These debt inflows compliment the available resources to fund resource-intensive infrastructure projects which are geared towards facilitating accelerated economic growth and achieving social development goals. Borrowed funds at times are also utilized to expedite Government reform to improve service delivery and improve efficiency through budgetary support.
- 1.2 Additional funds can act as a catalyst in growth of an economy as long as the economic returns are higher than the cost of borrowed funds. Therefore, prudent debt management strategy is multidimensional as on one hand it has to reconcile subnational development goals with sustainable levels of debt, while on the other, it has to ensure that optimal financing options are selected in view of cost and risk tradeoffs.

# 2 Public Debt

- 2.1 Government debt means the outstanding principal amount of financial liabilities of Government of Punjab (GoPb) which require payment of Interest. It excludes the debt of public corporations/ entities controlled by the provincial government.
- 2.2 Before the 18<sup>th</sup> amendment of the Constitution of Pakistan, provinces were not allowed to borrow directly in local as well as foreign currency. However, after the 18<sup>th</sup> Constitutional Amendment, sub-clause (4) of Article 167 awarded powers to provinces to borrow in local currency and extend provincial guarantees within limits defined by National Economic Council (NEC). Foreign Currency loans are still contracted by Economic Affairs Division (EAD) of the Federal Government and subsequently on-lent to provinces on same terms & conditions. Provinces maintain leverage to select the terms & conditions of these loans including term, repayment dates and desired currency in agreement with donors/ lenders through the Federal Government.

# 3 Debt Bulletin

3.1 Punjab's debt bulletin aims to provide information on sub-national debt to the public and support Government's commitment to transparency and accountability. Debt bulletin is published on a quarterly basis and contains detailed information on (i) debt stock; (ii) debt service payments; (iii) composition and structure of debt; (iv) key debt risk indicators; (v) provincial guarantees; and (vi) other important parameters.

# 4 Principles of Debt Management

- 4.1 Prudent utilization of debt leads to higher economic growth and help sub-national governments to accomplish its social and developmental goals. However, comprehensive debt management is required on part of the province to not only keep current levels of debt under control but to also fulfill its future repayment obligations.
- 4.2 Over long-term horizon, efforts are focused towards increasing the province's economic footprint in-line with macro-economic objectives which eventually provide support towards debt re-payment capacity through modernized infrastructure. Debt is useful for growth of the economy; however, it must be closely monitored and a proper strategy should be adopted to ensure that the current economic contribution does not result in elevated debt servicing by lowering fiscal space for development expenditure in future years

# 5 Public Debt Portfolio

- 5.1 Punjab's overall debt comprises two major components; Domestic debt and External debt. Domestic debt constitutes borrowing from the Federal Government, whereas, External debt encompasses concessional long-term foreign currency loans obtained from multilateral and bilateral creditors.
- 5.2 Domestic debt include Cash Development Loans (CDL), primarily taken for agriculture programs, on fixed interest rates with original maturity of 25 years. These have been mostly repaid and only a small portion is outstanding which are expected to be paid off by FY 2029-30.
- 5.3 External debt comprises loans obtained from multilateral lenders such as Asian Development Bank (ADB), World Bank (WB), Japan International Cooperation Agency (JICA), International Fund for Agriculture Development (IFAD) and bilateral borrowing from Japan, France and China. These loans are borrowed by the federal government and on-lent to GoPb. These loans can be broadly classified as Project Loans and Program Loans. Project loans are long-term loans meant for public investments in infrastructure, whereas Program loans are medium-term loans for budgetary support, typically linked with policy reforms.
- 5.4 At the end of March 2023, debt stock of Government of Punjab stood at PKR 1,652 billion, out of which PKR 1,649 billion is from external lenders and PKR 2.7 billion is from domestic sources. These loans collectively are 4.49% of Punjab's GDP<sup>1</sup>.

<sup>&</sup>lt;sup>1</sup> Punjab's GDP (PKR 36,823 bln.) is assumed as 55% of Pakistan's GDP (PKR 66,950 bln.)

Bifurcation of debt stock and its various attributes of last four quarters are summarized below:

Quarterly Comparison	Jun-2022	Sep-2022	Dec-2022	Mar-2023
	(PKR in	billion)		
Domestic Debt	3.5	3.3	3.0	2.7
External Debt	1,203.0	1,313.2	1,324.5	1,649.5
Total Government Debt	1,206.5	1,316.5	1,327.5	1,652.2
Punjab's GDP	36,823	36,823	36,823	36,823
	(In Percent of Pu	njab's GDP)	÷	<u>.</u>
Domestic Debt	0.01%	0.01%	0.01%	0.01%
External Debt	3.29%	3.59%	3.60%	4.48%
Total Government Debt	3.30%	3.60%	3.61%	4.49%
(	In Percent of Tota	l Public Debt)	<u></u>	
Domestic Debt	0.3%	0.2%	0.2%	0.2%
External Debt	99.7%	99.8%	99.8%	99.8%
	(US\$ in bi	llion)	÷	<u>.</u>
Domestic Debt	0.02	0.01	0.01	0.01
External Debt	5.88	5.75	5.85	5.81
Total Government Debt	5.90	5.76	5.86	5.82
Exchange Rate (PKR/US\$, EoP)	204.59	228.25	226.68	283.96

# Table-1: Punjab's Debt Summary

Source: World Bank, Asian Development Bank, Ministry of Economic Affairs, Loan Section & Debt Management Unit GoPb.

5.5 Total government debt of GoPb witnessed an increase of 24.5% (i.e. PKR 325 billion) compared to end of Dec 2022. This increase is mainly attributable to FX gain/ loss of PKR 317 billion realized during the quarter (Jan-Mar 2023), whereas new debt experienced a net increase of PKR 8 billion during the period (based on actual repayments) as depicted in the following table:

Table-2: Reasons for increase/decrease in Public Debt	(PKR in billion)
	Jan - Mar 23
Increase / (Decrease) in Total Debt	325
FX Impact	317
Net Debt (Receipts – Repayments)	8

Source: Debt Management Unit, Finance Department Punjab

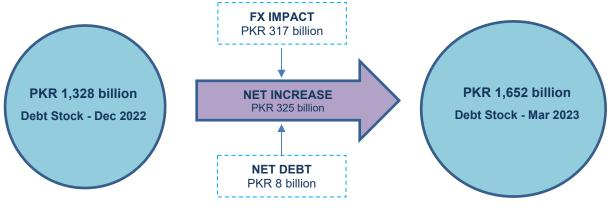
5.6 The outstanding debt stock at March 2023 is exclusive of provincial guarantees<sup>2</sup> awarded to various GoPb's entities, commodity debt and projects. The outstanding commodity debt stood at PKR 456 billion at end of March 2023, which is secured by

**F** - 1, 1 - 0

<sup>&</sup>lt;sup>2</sup> Guarantees extended to SOEs/ Government entities.

wheat stock procured by the Government for commodity operation along with Guarantee in form of credit limit by the Federal Government.

# Fig-1: Increase in Debt



# 6 Debt Composition

- 6.1 The debt portfolio predominantly comprises borrowing from external sources with 99.8 percent coming from multilateral agencies and bilateral loans contracted on concessional terms (low cost and longer tenor) procured mainly for infrastructure development and for reform support, whereas, only 0.2 percent of debt portfolio is domestic in nature borrowed from the Federal Government.
- 6.2 Government of Punjab's external debt is derived mainly from three key sources, with around 50 percent coming from World Bank (IDA & IBRD), 23 percent from China and 23 percent from Asian Development Bank.

Lenders	Dec-2022	Mar-2023
International Development Association (IDA)	33%	34%
China	24%	23%
Asian Development Bank	23%	23%
International Bank for Reconstruction and Development (IBRD)	16%	16%
Others	4%	4%
Total	100%	100%

### Table-3: Creditor-wise Composition as % of Total Debt

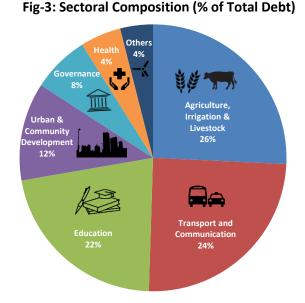
Source: Debt Management Unit, Finance Department Punjab

Fig-2: Ci	editor-wise compositio	n (% of Total Debt)	
International Development Association 34%	China 23%	Asian Development Bank 23%	International Bank for Reconstruction and Development 16%
			Others 4%

# Fig-2: Creditor-wise Composition (% of Total Debt)

# 7 Sectoral Composition

- 7.1 Sector-wise classification is made on the basis of project nature and scope.
  Major portion of debt is against Agriculture, Irrigation & Livestock sector, followed by Transport & Communication, Education and Urban Development.
- 7.2 The selection of key sectors for infrastructure development projects are identified in partnership with Planning &



Development Board Punjab, while programs are identified in partnership with concerned Ministries and Departments of Punjab Government.

Sectors	Dec-2022	Mar-2023
Agriculture, Irrigation & Livestock	26%	26%
Transport and Communication	25%	24%
Education	22%	22%
Urban & Community Development	12%	12%
Governance	7%	8%
Health	5%	4%
Others	4%	4%
Total	100%	100%

# Table-4: Sector-wise Composition as % of Total Debt

Source: Debt Management Unit, Finance Department Punjab

# 8 Currency Composition

8.1 Government of Punjab's debt portfolio is dominated by foreign currency borrowings, with total exposure residing at 99.8% of outstanding debt. Currency-wise exposure is denominated in USD (72 percent) followed by Special Drawing Rights (19 percent), Japanese Yen (5.3 percent) and Chinese Yuan (3 percent).

#### **Currencies** Dec-2022 Mar-2023 **US** Dollar 73.0% 72% Special Drawing Right 18.0% 19% 5.5% 5.3% Japanese Yen Chinese Yuan 3.0% 3.0% Others 0.5% 0.7% Total 100% 100%

# Table-5: Currency-wise Composition as % of Total Debt

Source: Debt Management Unit, Finance Department Punjab

# 9 Debt Risk Indicators

Risk Exposure Indicators		Dec-2022	Mar-2023
Currency Risk Share of External/ FX Debt (%)		99.8%	99.8%
Definencing Dick	ATM of Total Debt (Years)	8.1	8.2
Refinancing Risk	Share of Debt Maturing within 1 Year (% of total)	6.6%	6.6%
Refixing Risk ATR of Total Debt (Years)		6.1	6.1
Debt Servicing* as % of Revenue for CFY		4.7%	6.0%
Share of Fixed Rate	74%	74%	

Table-6: Key Debt Risk Indicators

\* Projected Principal and Interest for next 12 months Source: Debt Management Unit, Finance Department Punjab

- 9.1 Foreign exchange risk refers to exposure of debt portfolio to change in exchange rate. Government of Punjab's debt by virtue of its composition (99.8% external debt), remains exposed to Foreign Exchange (FX) risk. Owing to this, any change in parity of USD and other foreign currencies with Pak Rupee have a pronounced impact on valuation of the GoPb debt portfolio when translated into Pak Rupee terms.
- 9.2 Refinancing risk refers to the possibility that the Government may not be able to replace its debt obligation with new debt. The most important indicator for its evaluation is Average Time to Maturity (ATM) which considers payment weight and time to provide an estimation of how quickly a loan is repaid. GoPb's ATM of its total debt portfolio stood at an average of 8.2 years, which denotes a relatively longer life of underlying loans and lower risk profile.
- 9.3 Average Time to Refixing (ATR) captures the Refixing Risk of a portfolio. Indicating that the average time period after which the interest rate for entire debt portfolio is required to reset. It essentially characterizes fixed rate debt as less risky since it is not exposed to interest rate fluctuations during its life. The indicator remains within comfortable range with an average of 6.1 years remaining until next re-fixing date.
- 9.4 Expected debt Servicing of interest and principal payments constitute 6.0 percent of projected revenue of Punjab for FY 2023. Overall, significant portion (74 percent) of debt portfolio comprise loans contracted on fixed interest rates and are not exposed to changes in international interest rates. However, the floating rate portion (26 percent) remains subject to periodic revision of interest rates since these loans attract floating reference rates (i.e. SOFR, TONA, EURIBOR, etc.) Given the increasing interest rate environment internationally coupled with depreciation of PKR against foreign currencies Debt Servicing in PKR terms is witnessing higher requirement as percentage of revenue for the province.

7

# 10 Maturity Profile

10.1 Government of Punjab's debt amortization structure is fairly smooth, where 33 percent of total debt portfolio is payable within next 5-years and around 28 percent is payable over 10-year period, whereas 40 percent is payable over long-term horizon with amortization spread across next 25-years. This indicates that the maturity profile of GoPb is well balanced and longer tenor of underlying loans provides the Government a predictable repayment schedule.

	1 year	2-3 years	4-5 years	6-7 years	8-10 years	>10 years	Total
Total Debt	6.6%	13.1%	13.3%	13.6%	13.8%	39.6%	100.00%
Domestic Debt	6.6%	13.0%	13.3%	13.6%	13.8%	39.6%	99.83%
External Debt	0.06%	0.05%	0.03%	0.02%	0.00%	0.00%	0.17%

# Table-7: Maturity Profile as % of Total Debt

# 11 Debt Servicing

11.1 Debt servicing includes expected payments towards principal and interest due on outstanding debt. Total debt servicing for FY 2022-23 was budgeted at PKR 81 billion (subject to revision). During 9-month period an amount of PKR 60.7 billion has been paid, while PKR 23.3 billion is expected to be paid during last 3-months of ongoing financial year.

# Table-8: Debt Servicing (Principal + Interest)

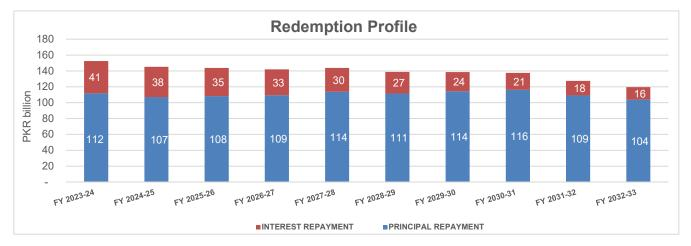
	(Apr'23-Jun'23)
47.9	15.3
12.8	8.0
60.7	23.3
	12.8

\* Based on actual deduction by EAD

Source: Debt Management Unit, Finance Department Punjab

Note: Based on the remaining maturity of debt stock

# 11.2 Projected redemption profile for next 10 years is presented below, whereas total debt portfolio of GoPb is expected retire by Jun 2057.



# 12 Highlights of Borrowing Operations during Third Quarter FY 2022-23

- 12.1 During the third quarter of FY 2022-23, GoPb received an amount of PKR 23.8 billion as disbursements for its contracted loans and amount PKR 15.9 billion was paid on account of debt servicing (actual deductions) resulting in net borrowing of PKR 8 billion for the quarter Jan-Mar 2023.
- 12.2 In this period Jan-Mar 2023 following two foreign loans matured against which all scheduled payments have been made by GoPb:
  - Second Irrigation System Rehabilitation Project financed by World Bank (IDA) contracted in the year 1988 amounting to USD 32.5. million for a period of 30 years;
  - ii. Punjab Urban Development Project loan extended by World Bank (IDA) amounting USD 83.8 million, contracted in the year 1988 for a period of 30 years.

# 13 Government Guarantees

13.1 Government guarantee is an arrangement where Government ensures to undertake payment of a debt or performance of a financial obligation in the event of a default by the primary creditor. Government of Punjab has awarded guarantee support to various GoPb owned entities and projects. Guarantees limit to provinces are defined by National Economic Council (NEC), to be used for issuance of Provincial Guarantee and for domestic borrowing by the province. At end of Mar 2023, GoPb has extended total guarantees amounting to PKR 48.9 billion, providing support towards various Power and Road projects.

# 14 Commodity Debt

- 14.1 Provincial commodity operations are carried out on an ongoing basis by the Government through Punjab Food Department with the objectives of ensuring food security and to provide stability to wheat price in the province. These operations require large quantities of wheat to be purchased, at support price decided by the provincial cabinet every year during wheat harvesting season and are then subsequently released at subsidized price for the general public.
- 14.2 Purchase of wheat stock require large amount of funds which are borrowed from commercial banks so that the budgetary resources of the provincial government are not burdened for this purpose. These loans, by virtue of being backed by underlying wheat stock, are self-liquidating in nature. In addition, to the underlying commodity

stock, Federal Government issues Cash Credit Limit (CCL) – a form of Guarantee – to the Provincial Government facilitating in securing loans at competitive rates for commodity operation. During this activity, certain incidental charges in the form of interest, storage costs, freight etc. are also incurred increasing the cost price to the government.

- 14.3 Government issues wheat to flour mills at subsidized release price to ensure smooth provision of flour to the public. The difference between cost price (purchase price plus incidentals) of wheat and lower release price is financed in form of subsidy by Government of Punjab. However, limited disbursement of subsidy over the years has resulted in significant accumulation of debt. This unsecured commodity debt or accumulated subsidy (difference between total debt and wheat stock) is being financed through additional bank loans which are rolled over every quarter.
- 14.4 The size of total commodity debt ballooned to PKR 629 billion at end-Jun 2022 and was expected to reach PKR 950 billion by the end of current financial year 2022-23. Given the level of current debt burden and high commercial interest rates the model for commodity operation was becoming unsustainable and carried the risk of hampering capacity of the Government to ensure food security in future years. The increase in level of commodity debt over last few years is depicted in the following table:

Currencies	Jun-2020	Jun-2021	Jun-2022	Mar-2023
Commodity Debt – Opening Balance	428	462	548	629
Repayment	109	133	164	199
New Borrowing	143	219	245	26
Commodity Debt – Closing Balance	462	548	629	456
Interest Payment	55	36	41	64

14.5 Finance Department remained cognizant of this fiscal risk emanating from increasing level of commodity debt and its resulting implications on viability of commodity operations. To mitigate the fiscal implications for the province and contain the increasing risks to sustainability of the commodity operations Finance Department presented a holistic situation to the provincial government during 3<sup>rd</sup> quarter of current financial year. It was stressed that in order to curtail further accumulation of commodity debt proactive measures need to be taken and repayment may be accelerated to reduce the increasing level of debt.

- 14.6 On recommendation of Finance Department Provincial Cabinet in its 8th meeting accorded approval (March 2023) to release accumulated subsidy up to PKR 300 billion for debt retirement during current FY 2023-24 and PKR 100 in the next financial year. In compliance with the approval, PKR 50 billion has been released to Food Department while the remaining disbursements of up to PKR 250 billion are expected to be made in tranches till June 2023.
- 14.7 In addition, to further restrict debt accumulation and improve sustainability of the wheat operations Finance Department proposed various measures like restricting the quantum of wheat procurement, servicing of circular debt on timely basis and proposal of terminating general subsidy to be replaced by model of targeted subsidy/ social protection which has also been approved by the Provincial Cabinet. Total outstanding commodity debt stood at PKR 456 billion at end of March 2023 secured by wheat stock amounting to PKR 13 billion. The debt stock may reduce further with additional disbursement of accumulated subsidy during on-going financial year and during FY 2023-24 as per decision of the Cabinet.

# 15 **PFM Act and Debt Limitation**

15.1 The Public Financial Management Act, 2022 approved by the provincial cabinet in Dec 2022 instituted various limits on Public Debt and Guarantees vide Clause 21 of the Act to keep liabilities of the Government within prudent thresholds. The Public Debt portfolio remains within these limits and there is sufficient space available to avail additional economically beneficial borrowing. Limits along with their status at end-Mar 2023 is provided below:

PFM Debt Limits	Limit as % of Avg Revenue of Preceding 3 years	Mar-2023
a) Public Debt* and Guarantees	200%	120%
b) Government Debt** and Guarantees	160%	95%
c) Public Corporations Debt and Guarantees	40%	16%
d) Interest expense on Government Debt	12%	1.2%

# Table-10: PFM Debt Limits

\* Public Debt includes Government Debt (Foreign & Domestic) and debt raised for commodity operation

\*\* Government Debt includes Foreign & Domestic Debt

15.2 As of Mar-2023 all the thresholds are well within the limits defined under PFM Act 2022. Public Debt including Guarantees stood at 120% of average revenue of preceding 3 years of GoPb, whereas Government debt including guarantees were at 95%, Debt to Public Corporations of GoPb and Interest expense are also fairly under

the defined limits at 16 percent. The interest expense constitutes 1.2 percent of average revenue of last 3 years well under the prescribed limit defined under PFM Act.